

the play inspection company

Annual Inspection

Carlton Parish Council

Toddlers Play Area

Carlton Diamond Jubilee Orchard, Nailstone Road, Carlton, Nuneaton , CV13 0BN





Unit 5, Glenmore Business Park, Blackhill Road, Poole, Dorset, BH16 6NL t- 01202 590675 e- info@playinspections.co.uk

www. playinspections .co.uk







Inspection Scope for RPII Inspection Methodology

This document outlines the RPII scope for inspections undertaken by the Inspectors listed as Annual Inspectors on the RPII Register of Inspectors when undertaking Indoor Annual, Outdoor Annual, Outdoor Operational and Outdoor Routine inspections.

Inspections are undertaken with reference to the standards listed in this preamble only; where no date for the standard is given it will be the standard that is current at the time of inspection except where overlap periods are granted by the standards committee when standards are updated. The information contained in reports is provided to assist the owner/operator in fulfilling their responsibilities as detailed in the relevant standard. Other standards referenced within the listed standards do not form part of the inspection, unless they are also explicitly listed here.

The following standards are relevant to all installations of equipment that are publicly accessible to users; this includes public parks, pay and play parks, schools, nurseries, public houses, holiday parks, indoor play centres, farm parks etc. All equipment used or employed in publicly accessible areas should meet with the requirements of the relevant standards (listed below):

BS EN 1176 Parts 1, 2, 3, 4, 5, 6, 10 & 11 Playground equipment intended for permanent installation outdoors & indoors.

BS EN 1176 Part 7 - 'Guidance on Installation, Inspection, Maintenance and Operation' (this document gives guidance to the owners/operators of the facility on the installation, inspection, maintenance and operation of playground equipment, excluding ancillary items).

In the United Kingdom the National Foreword forms an important part to the understanding and implementation of the recommendations set out in this document. It clarifies the application of the document within the UK as best practice guidance, as the document has been used since its initial publication. Therefore, in the UK this standard (BS EN 1176 – Part 7) contains no requirements and needs to be read and implemented as guidance, with the use of the term 'shall' therefore becoming a recommendation, as in the term 'should'.

Domestic play equipment falls outside of the scope of BS EN 1176 and has its own standards (BS EN 71 series – Safety of Toys). Where domestic equipment can be identified this will be acknowledged in the report but any comments concerning compliance will follow the requirements and recommendations of BS EN 1176.

When water play items, including spray parks, are inspected any comments concerning compliance within the inspection will refer to BS EN 1176. We have not assessed these against the requirements of BS EN 17232 (Water play equipment and features).

Other equipment that is not clearly identified as unsupervised or domestic (natural play, self-build equipment etc.) will be assessed for compliance with the relevant standard listed below:

- BS EN 15312 Free access multi-sports equipment
- BS EN 14974 Skateparks
- BS EN 16630 Permanently installed outdoor fitness equipment
- BS EN 16899 Parkour equipment (plus RPII/API guidance notes)

Annual and Post Installation inspections will take into consideration compliance with these current standards, and defects related to wear and vandalism. Items not listed in the report have not been included in the inspection. The inspection will cover the playground equipment and the active area (that area which is obviously part of the playground), nominally up to three metres around, the fence line if closer, or other areas as agreed.

Operational inspections only take into consideration defects related to cleanliness, equipment ground clearances, ground surface finishes, exposed foundations, sharp edges, missing parts, excessive wear (of moving parts) structural integrity, wear and vandalism.

Routine visual inspections relate only to the most obvious defects such as broken or missing parts, litter, vandalism and issues created by severe weather conditions (the intention is to identify hazards created by storm damage).

All inspections are non-dismantling, non-destructive and do not include any structural, toxicology or impact assessments defined in the standard; however, the inspector will undertake a manual test for stability and if equipment fails under manual load, or any other hazard is identified as an unacceptable risk, the owner/operator will be notified as soon as practicably possible.

The inspector will access all reasonably accessible equipment and will assess all reasonably accessible parts above the standing surface. Where it is not possible to access parts of the equipment without employing an alternative means of access the report will record the action required by the owner/operator to ensure the continued safe use of the equipment.

Ancillary equipment will be assessed using the inspector's knowledge and experience of the standards named in this document. (Note: Ancillary items are not included in the specific equipment-type parts of the EN 1176 series; hence they are not assessed for compliance with EN 1176 series and are subject to a general safety assessment).

The owner/operator is responsible for the overall safety of the equipment and area.

The inspector will not undertake any of the following works unless specifically agreed in writing at the time of order:

Checking the depth and underlying structural integrity of any surface areas and/or carrying out any testing of the impact attenuating properties of any surfaces; the identification of any corrosion, rot or other deterioration in any apparatus or equipment other than by an external inspection; the inspection of any equipment (or part thereof) that is beneath the playing surface (loose-fill materials may be moved to expose foundations); tightening any bolts, hinges or other fixing devices on any apparatus or equipment; assessing or inspecting any electrical installations contained on any site and/or apparatus and/or equipment; assessing or inspecting any water supplies and/or water features and/or any associated computerised systems (including carrying out any programming); where planting or trees are mentioned in the report no assessments of toxicity, suitability or condition are undertaken – the owner/operator should have suitable inspections provided by a competent person.

The owner/operator should have a 'design risk assessment' provided by the manufacturer/designer of the area for the equipment and location in which the facility is installed.

The operator is responsible for managing risks of their provision and is required by law to carry out a 'suitable and sufficient assessment' of the risks associated with a site or activity. This inspection shall be considered as contributing to the operator's discharge of this responsibility.

The details contained within the report are a snapshot of the condition at the time of inspection only and subsequent events may affect the condition of the facility. Suggested remedial actions are based on the knowledge and experience of the inspector and/or that of the inspection company. The owner/operator should always seek the advice of the manufacturer or a competent person when undertaking repairs and/or modifications to equipment.

A full copy of the Play Inspection Company Ltd. Terms & Conditions is available on our website (www.playinspections.co.uk)

The operator is responsible for following the guidance of the relevant standards. The standards give guidance on the installation, inspection, maintenance and operation of the various types of facilities. The inspection guidance is listed in Table 1, with an indication of which parts will be included in an RPII Annual or Post-Installation Inspection. The relevant standards also contain additional parts which the operator should follow.

Inspection recommendations of relevant standards Refer to relevant standards for full text	Annual Main	RPII Annual/ Post Installation Inspection
6.1 d) Overall levels of safety of equipment (see note 1)	\checkmark	✓ [1]
6.1 d) Overall levels of safety of foundations (see note 1)	\checkmark	V [1]
6.1 d) Overall levels of safety of playing surfaces (see note 2)	\checkmark	✓ [2]
6.1 d) Compliance with the relevant parts of the standard and or risk assessment (see note 3)	~	V [3]
6.1 d) Effects of weather	\checkmark	
6.1 d) Presence of rot, decay or corrosion (see note 1)	\checkmark	V [1]
6.1 d) Assessment of repairs made or added or replaced components (see note 4)	\checkmark	[4]
6.1 d) Excavation or dismantling/additional measures	\checkmark	×
6.2.1 Assessment of glass reinforced plastics (see note 5)	\checkmark	V [5]
6.2.1 Inspection of one post equipment (see note 1)	\checkmark	✓ [1]
6.2.4 Undertaking the Operators inspection protocol	\checkmark	×

NB: The clause numbers in table 1 are taken from BS EN 1176 - Part 7:2020. The content is equally applicable to all other relevant standards listed herein. Playgrounds contain a range of equipment from different manufacturers and installed over a number of years; operators should implement any guidance provided by the manufacturer. Item specific detail is not readily available to RPII Playground Inspectors, whose report contributes to the operator's overall Annual Main Inspection as detailed in the relevant standards.

[1] A manual test only is undertaken for stability. Wear and instability are only detectable where readily apparent without dismantling or destruction and without the use of tools, excavation or specialist equipment. Rot and corrosion are tested or with a hammer and/or steel rod. Decay in timber may exist which can only be found with specialist equipment.

[2] Only the visible condition and dimensional compliance of surface extent is considered. Neither testing of impact attenuating properties nor measurement of the thickness of bound surfaces are undertaken on RPII annual inspections.

[3] The inspection assesses compliance where this can be tested on site using manual methods without dismantling, destruction and without the use of tools or specialist equipment.

[4] The operator should use manufacturer's recommended parts, or equivalent. We are unable to verify if such parts have been used, and any subsequent change in quality or performance.

[5] Visible glass fibres will be noted in reports. The operator is responsible for repairs or replacement.

© The Play Inspection Company & the Register of Play Inspectors International 15th September 2021

Risk Assessment Matrix

			Scores in the report are multiplication factors of Likelihood x Sever			x Severity		
	1	r —			Sev	erity>>		
	Very High probability, if the situation is not addressed an accident is almost certain.	5	Very High	VL (5)	L (10)	M (15)	H (20)	VH (25)
	High probability an accident is probable without any added factor.	4	High	VL (4)	L (8)	M (12)	H (16)	H (20)
Likelihood	Moderate probability an incident is foreseeable.	3	Moderate	VL (3)	L (6)	L (9)	M (12)	M (15)
	Some probability, requires a combination of factors to take place.	2	Low	VL (2)	VL (4)	L (6)	L (8)	L (10)
	No significant probability; lightning strike, freak accident.	1	Very Low	VL (1)	VL (2)	VL (3)	VL (4)	VL (5)
			I	Very Low	Low	Moderate	High	Very High
	THE PLAN			1	2	3	4	5
	No injury likely e.g. damaged or soiled clothing, minor grazes Minor injury, laceration or bruising requiring first aid only Injury requiring medical intervention e.g. cuts requiring stitches Serious injury including concussions or fracture of long bones Severe injury involving a potential life changing injury or fatality							
<u> </u>						Severity>>		
Note 1: The total risk scores included within our reports are a multiplication factor of the calculated Likelihood and Severity of each finding. Both Likelihood and Severity are given a number between 1 - 5 as shown on the matrix above and these two numbers are then multiplied together to give the total risk score that is shown against defects on the report. Total risk scores can be divided in both directions, i.e. a total risk score of 12 could be a Likelihood (3) x Severity (4) or Likelihood (4) x Severity (3).								

Note 2: When we inspect we only see a snapshot of the current condition of the equipment. It is the operators responsibility to ensure that there is a continuing level of maintenance to keep the equipment in good working order and the site fit for use.

Equipment has been assessed to the following standards where relevant:

BS EN 1176 Parts 1-11 (Playground equipment and surfacing)

BS EN 14974 (Facilities for users of roller sports equipment)

BS EN 15312 (Free access multi-sports equipment)

BS EN 16899 (Parkour Equipment)

BS EN 16630 (Outdoor Fitness Equipment).



Toddlers Play Area

Inspection Ref: 2217526

Site Ref: 35641

Inspected: 9-November-2023 - 11:06 by Jamie Leeson (RPII Annual Inspector)

Risk Assessment: 8 Low Risk



Location:

The site is located in an area of public open space and is overlooked by a number of properties in the local community. **Disabled Access:**

Some accessible features; an area that presents difficulties to the majority of people with disabilities but in favourable circumstances and certainly in partnership can be accessed.



8 - Low Risk		
Item:	Site General	
Manufacturer:	Owner/Operator	and the second s
Surface Type:	N/A	and the second se
Item Quantity:	1	
Equipment Compliance:	N/A	
Surface Area Compliance:	N/A	C C C C C C C C C C C C C C C C C C C
Total Findings:	4	
Finding 1		Finding 2
There are trip hazards at the Reinstate surrounding surface points		There is weed / vegetation growth on, between, or around the edges of the surfacing - Remove weed / vegetation growth
Finding 3		Finding 4
There is algae, silt or moss growth on the surface resulting in slippery conditions - Clean and treat appropriately		There are some particles present within the surface that comprise of long, shard like pieces and carry some risk of puncture injuries - We would recommend that any long, shard like pieces are hand picked and removed from the area as they appear

Item:	Sign	
Manufacturer:	Owner/Operator	
Surface Type:	Grass	
Item Quantity:	2	2015
Equipment Compliance:	N/A	
Surface Area Compliance:	N/A	
Total Findings:	1	

Lead flashing has been used to form a cap on the top of the sign - Refer to the supplier for a toxicology assessment



Item:	Sign	
Manufacturer:	Owner/Operator	
Surface Type:	Woodchip	Toddlers Play Area
Item Quantity:	1	and the second s
Equipment Compliance:	N/A	
Surface Area Compliance:	N/A	
Total Findings:	1	

8 - Low Risk		
Item:	Gate - Maintenance	
Manufacturer:	Not Identified	
Surface Type:	Gravel	
Item Quantity:	1	
Equipment Compliance:	N/A	
Surface Area Compliance:	N/A	
Total Findings:	2	
Finding 1		Finding 2
There are projecting bolt thread(s) present - Remove excess thread length and deburr or provide cap		The maintenance gate was correctly padlocked at the time of inspection, however this means that the inspector was unable to fully assess the gate - Ensure that there are 12mm gaps throughout the full range of motion on gate/s and between leaves where relevant



4 - Very Low Risk

Item:	Fencing - Post & Rail	
Manufacturer:	Not Identified	
Surface Type:	Grass	
Item Quantity:	1	
Equipment Compliance:	N/A	
Surface Area Compliance:	N/A	
Total Findings:	1	and the second s
	1	

Finding 1

This item is satisfactory - no work required -

4 - Very Low Risk

Item:	Hedge	
Manufacturer:	Owner/Operator	
Surface Type:	Grass	The second secon
Item Quantity:	1	CALL CONTRACTOR OF AND
Equipment Compliance:	N/A	
Surface Area Compliance:	N/A	
Total Findings:	1	
Finding 1		

This item is satisfactory - no work required -



6 - Low Risk

Item:
Manufacturer:
Surface Type:
Item Quantity:
Equipment Compliance:
Surface Area Compliance:

Fence - Timber & Mesh Infill Not Identified Soil N/A N/A

Total Findings:



Finding 1

The adjacent foliage is overhanging - Cut back and maintain

1

1

4 - Very Low Risk

Item:	Picnic Table	A second s
Manufacturer:	Not Identified	
Surface Type:	Concrete	
Item Quantity:	1	
Equipment Compliance:	N/A	
Surface Area Compliance:	N/A	
Total Findings:	1	
Finding 1		

This item is satisfactory - no work required -



8 - Low Risk		
Item:	1 Bay Mixed Seat, 1 Cradle, 1	Flat
Manufacturer:	Wicksteed Playgrounds	
Surface Type:	Bark Mulch	
Item Quantity:	1	
Equipment Compliance:	No	
Surface Area Compliance:	Yes	
Life Expectancy:	>10 Years	
Total Findings:	6	
Finding 1		Finding 2
Bird deterrent spikes have be present hazards - Remove a ties	een fitted to the swing and nd replace with upturned cable	The timber has a number of splits/shakes or air cracks and this may affect the stability or allow water ingress which will accelerate the rotting process - Monitor to ensure the splits do not cross through fixing points of the structure and/or cause any instability
Finding 3		Finding 4
The chain openings are in ex meet the recommendations of - No remedial work recommender	of BS EN 1176 Part 1 - Monitor	There is some notable evidence of chain wear - Monitor for any further deterioration and replace when 40% worn
Finding 5		Finding 6
There is some wear to the sh deterioration and replace wh		The bushes are worn or missing - Replace worn or missing bushes



🕜 8 - Low Risk		
Item:	Multi Play (Junior)	
Manufacturer:	Wicksteed Playgrounds	
Surface Type:	Bark Mulch	
Item Quantity:	1	
Equipment Compliance:	No	
Surface Area Compliance:	No	
Life Expectancy:	>10 Years	
Total Findings:	5	
Finding 1		Finding 2
The raised timber edging form impact area of the equipment requirements of BS EN 1176 work recommended		There is algae or moss on the surface of the equipment - Clean and treat appropriately
Finding 3		Finding 4
The item fails to meet the requirements of BS EN 1176 Part 1 4.2.7.2 head and neck entrapment in the barriers and/or steps - Monitor - No remedial work recommended		The timber has a number of splits/shakes or air cracks and this may affect the stability or allow water ingress which will accelerate the rotting process - Monitor to ensure the splits do not cross through fixing points of the structure and/or cause any instability
Finding 5		
	nt/s in the barrier and the item s of BS EN 1176 Part 1 4.2.7.6 tor - No remedial work	



Findings information





6 - Low Risk (Finding 2)

ltem: Manufacturer: Ancillary Items - Site General Owner/Operator Risk Level: Surface: L - Low Risk N/A



Finding: There is weed / vegetation growth on, between, or **Action:** Remove weed / vegetation growth around the edges of the surfacing

6 - Low Risk (Finding 3) Item: Ancillary Items - Site General Manufacturer: Owner/Operator Surface: N/A

Finding: There is algae, silt or moss growth on the surface **Action:** Clean and treat appropriately resulting in slippery conditions



8 - Low Risk (Finding 4)

Item: Ancillary Manufacturer: Owner/O

Ancillary Items - Site General Owner/Operator Risk Level: Surface:

L - Low Risk N/A



Finding: There are some particles present within the surface that comprise of long, shard like pieces and carry some risk of puncture injuries

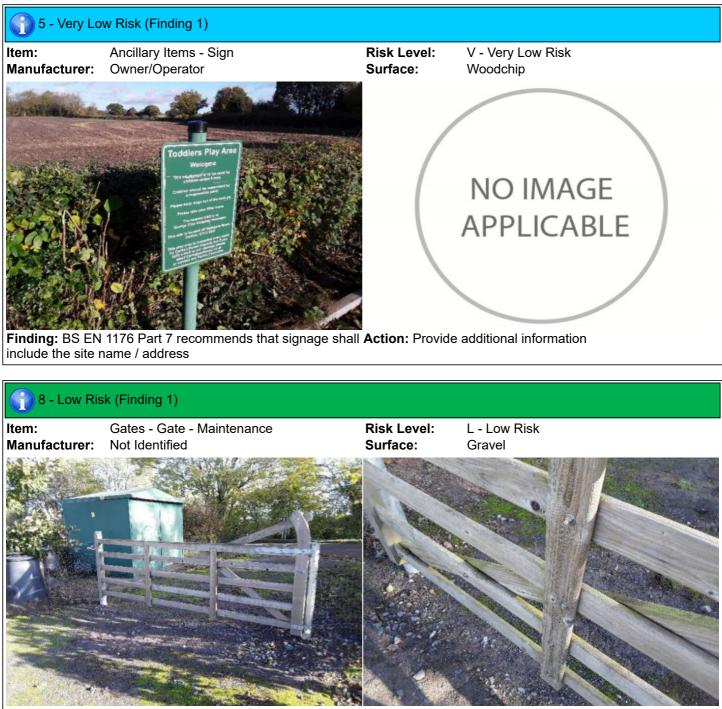


Action: We would recommend that any long, shard like pieces are hand picked and removed from the area as they appear



Finding: Lead flashing has been used to form a cap on the **Action:** Refer to the supplier for a toxicology assessment top of the sign





 $\label{eq:Finding:There are projecting bolt thread(s) present$

Action: Remove excess thread length and deburr or provide cap





Finding: The adjacent foliage is overhanging

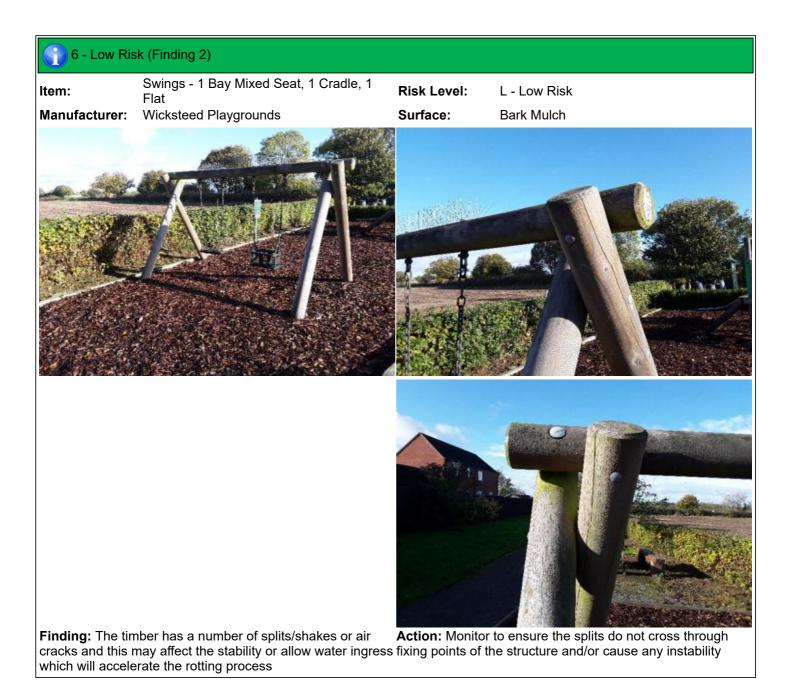
Action: Cut back and maintain





Finding: Bird deterrent spikes have been fitted to the swing **Action:** Remove and replace with upturned cable ties and present hazards





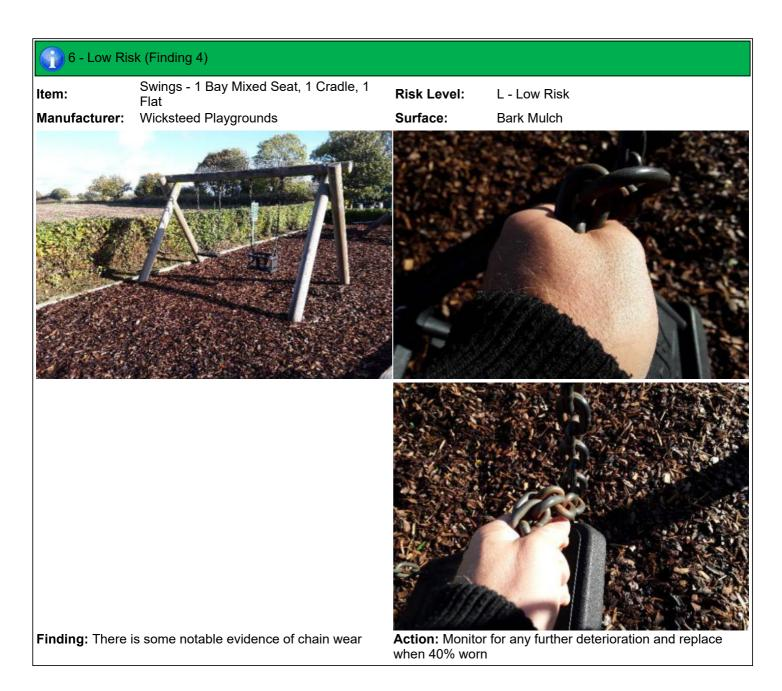




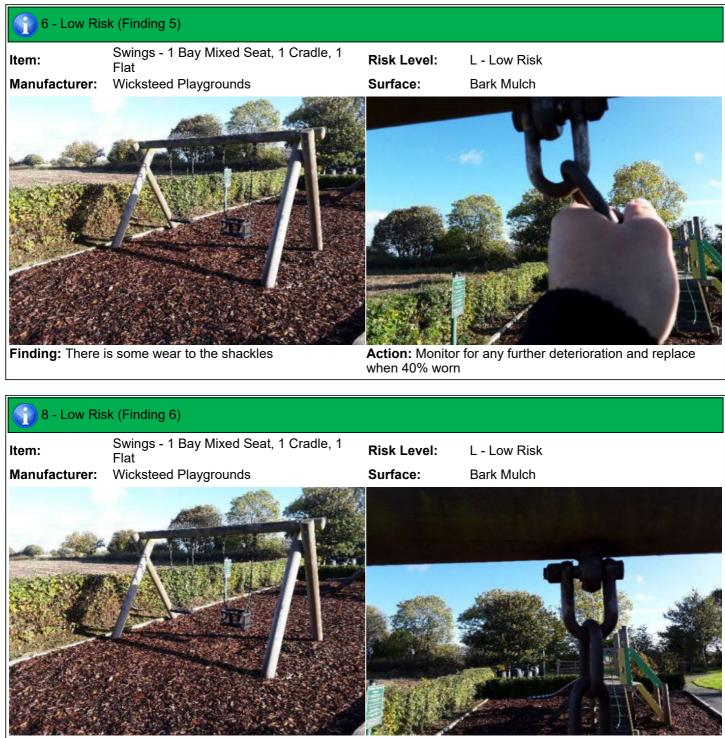
Finding: The chain openings are in excess of 8.6mm and do not meet the recommendations of BS EN 1176 Part 1

Action: Monitor - No remedial work recommended









Finding: The bushes are worn or missing

Action: Replace worn or missing bushes



8 - Low Risk (Finding 1)

 Item:
 Activity Equipment - Multi Play (Junior)
 Risk Level:
 L - Low Risk

 Manufacturer:
 Wicksteed Playgrounds
 Risk Level:
 L - Low Risk


 Surface:
 Bark Mulch

Finding: The raised timber edging forms a hard object within the impact area of the equipment in contravention of the requirements of BS EN 1176 Part 1

Action: Monitor - No remedial work recommended



8 - Low Risk (Finding 2)






5 - Very Low Risk (Finding 3)

Activity Equipment - Multi Play (Junior) V - Very Low Risk Risk Level: Item: Bark Mulch Manufacturer: Wicksteed Playgrounds Surface:

Finding: The item fails to meet the requirements of BS EN Action: Monitor - No remedial work recommended 1176 Part 1 4.2.7.2 head and neck entrapment in the barriers and/or steps



6 - Low Risk (Finding 4)



Finding: The timber has a number of splits/shakes or air cracks and this may affect the stability or allow water ingress fixing points of the structure and/or cause any instability which will accelerate the rotting process



5 - Very Low Risk (Finding 5)



Finding: There is/are finger entrapment/s in the barrier and **Action:** Monitor - No remedial work recommended the item fails to meet the requirements of BS EN 1176 Part 1 4.2.7.6 Entrapment of fingers